STOUT

THE SMART CULTIVATOR

TRACTOR COMPATIBILITY



PAGE 03 LINK PINS & PTO PUMP

SMALL TOOLBAR

LARGE TOOLBAR

COMPATIBLE TRACTORS



SMART CULTIVATORS COME EQUIPPED WITH LINK PINS AND PTO PUMP

THREE-POINT HITCH (3ph) TRACTOR REQUIREMENTS:

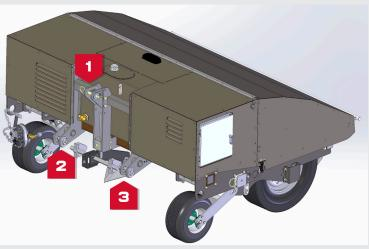
- Category 2, 3ph
- Does not support quick hitch attachment
- PTO Powered
- Tractor requires 540 RPM shaft or 1,000 RPM shaft
- Also available with Tractor Supplied Hydraulics

PTO PUMP



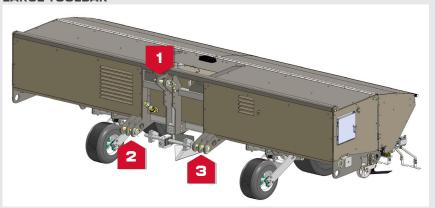
• 540 or 1,000 RPM PTO PUMP

SMALL TOOLBAR



[1] Top Link Pin Size: 1" diameter
[263] Top Link Pin Size: 11/8" diameter

LARGE TOOLBAR

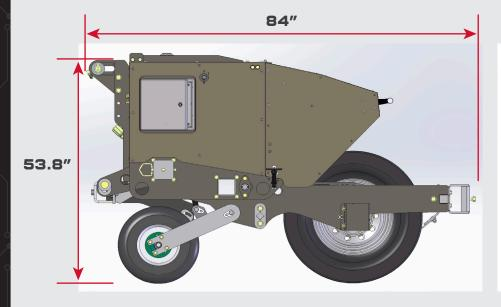


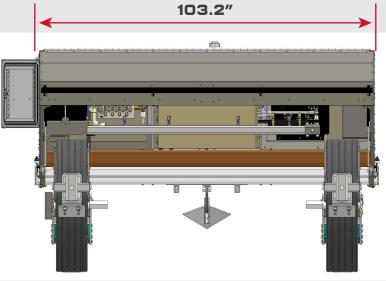
[1] Top Link Pin Size: 11/2" diameter [263] Stepped Lower Pin Sizes:

- 1 1/8" inner diameter
- 17/16" outer diameter

SMALL TOOLBAR

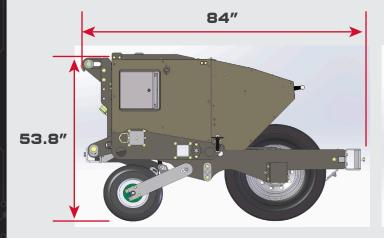
WEIGHT: 2,600 TO 4,200 lbs • DEPENDING ON FINAL CONFIGURATION

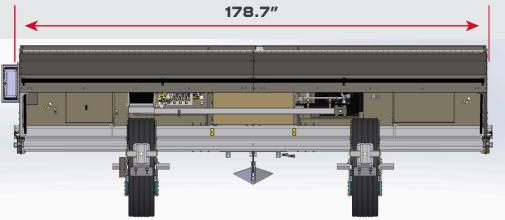




LARGE TOOLBAR

WEIGHT: 3,600 TO 7,000 lbs • DEPENDING ON FINAL CONFIGURATION





COMPATIBLE TRACTORS

JOHN DEERE

- 5 SERIES
- 6 SERIES

NEW HOLLAND

- T5 SERIES
- T6 SERIES

CASE

- FARMALL UTILITY LARGE 100A SERIES
- FARMALL UTILITY MEDIUM C SERIES
- FARMALL UTILITY MEDIUM M SERIES
- VESTRUM SERIES
- MAXXUM 115
- PUMA SERIES

KUBOTA

- 5 SERIES
- 6 SERIES

FENDT

- 300 VARIO SERIES
- 500 VARIO SERIES
- 700 VARIO SERIES

MASSEY FERGUSON

- MF 5700 SERIES
- MF 6700 SERIES

Tractor options are not limited to provided list. If your tractor is not listed, please ensure it meets the requirements of the Smart Cultivator's final configuration.